FRESNO POLICE DEPARTMENT REPORTABLE RESPONSE RESISTANCE PROJECT



Fourth Quarter 2022

(October/November/December)

Paco Balderrama Chief of Police

Use of Reportable Response Resistance (Force) Data Collection

Despite Fresno police officers routine use of verbal commands, and attempts to negotiate peaceful solutions when involved in adversarial situations, there are times when physical force is necessary to make an arrest, prevent an escape, overcome resistance, or defend against injury to officers or citizens. Officers use force as a last resort, with the vast majority of confrontations resolved with very little, if any, force applied. On rare occasions, deadly force must be used; however, the public is often unaware of the vast majority of potentially deadly confrontations that are peacefully resolved without resorting to deadly force.

Closely monitoring our officers assures management oversight and helps to build public trust. In order to accomplish this, we require a review of each reportable use of force by field supervisors. Data is collected by the supervisors, forwarded through the department chain of command and reviewed at each level of supervision, to include Deputy Chiefs of Police.

After staff review is complete, the Policy and Procedure Unit reviews police reports and other force data for comparative analysis and composite reporting. This information is used to determine effectiveness and necessity of the force used, reliability of equipment, training needs, policy modifications, etc.

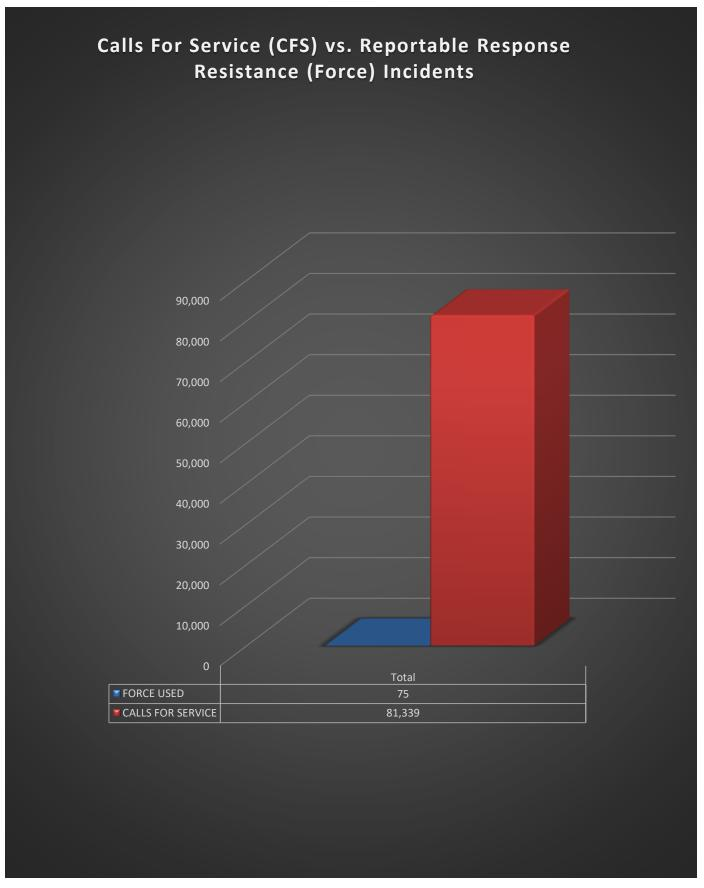
The Department defines reportable force as any force when:

- 1. Officers (including canines) use force and a person is injured, has expressed a complaint of pain or has been rendered unconscious; or,
- 2. Officers strike a person with a body part (e.g., fist, foot, elbow, etc.) or any object (e.g., flashlight, clipboard, etc.); or,
- 3. Officers use (not merely display) a Department issued weapon (e.g., baton, chemical agents, Taser, less lethal, shotgun, firearm, etc.) against another.

Fresno police officers applied force in 75 incidents while responding to 81,339 calls for service (CFS). This equates to officers applying force in 0.092% of all calls for service for this reporting period.

TABLE OF CONTENTS

Calls For Service (CFS) vs. Reportable Response Resistance (Force) Incidents	1
Suspect Demographics	2
Daily Crime Bulletin (Wanted Persons) By Race	3
Force Incidents By Day Of Week, City-Wide	4
Force Incidents By Hour Of Day, City-Wide	4
Force Incidents By Policing District	5
All Calls For Service (CFS) By Policing District	5
District Map	6
Force Incidents By Gender Of Suspects	7
Reported Crimes By Age and Race Of Suspects	7
Reportable Force Incidents By Age and Race Of Suspects	8
Type Of CFS Resulting In Reportable Force Incidents	10
Suspect's Actions Necessitating The Use of Force	11
Reportable Force Incidents By Type Of CFS and Suspect's Action	11
Suspect's Drug/Alcohol Use With Reportable Force Applied	12
Suspect Weapons With Reportable Force Applied	12
Reportable Force Used By Officers	13
Officer Safety Issues, Weapon Retention	14
Suspect Medical Review After Reportable Force Applied	14
Officers Assaulted	15
Officers Injured	15
Supervisor On Scene When Reportable Force Applied	16



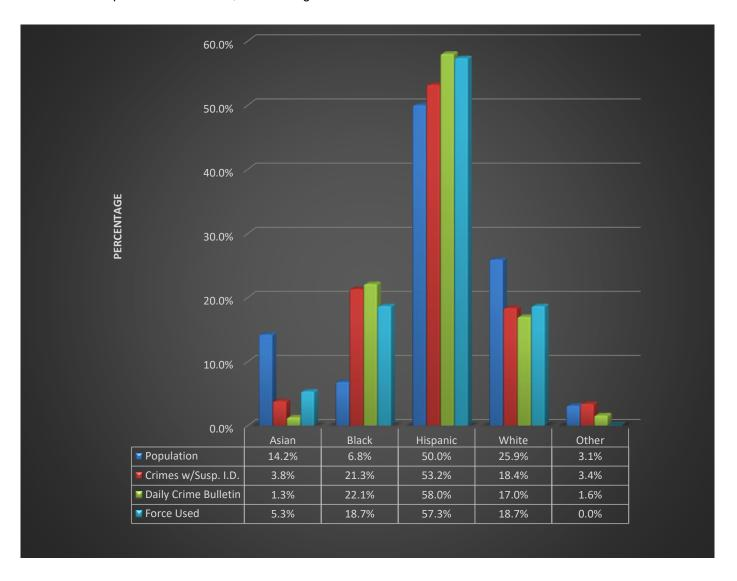
CFS does not include events handled telephonically. 0.092% of all CFS resulted in the application of reportable force.

Suspect Demographics

	Asian	Black	Hispanic	White	Other
City of Fresno Pop. (542,107)*	76,979	36,863	271,054	140,406	16,805
Percentage	14.2%	6.8%	50.0%	25.9%	3.1%
Crimes with Suspect's Race/Age Identified (5,226) Percentage	199	1,113	2,778	959	177
	3.8%	21.3%	53.2%	18.4%	3.4%
Daily Crime Bulletin Listings (312)** Percentage	4 1.3%	69 22.1%	181 58.0%	53 17.0%	5 1.6%
Force Applications (75)***	4	14	43	14	0
Percentage	5.3%	18.7%	57.3%	18.7%	0.0%

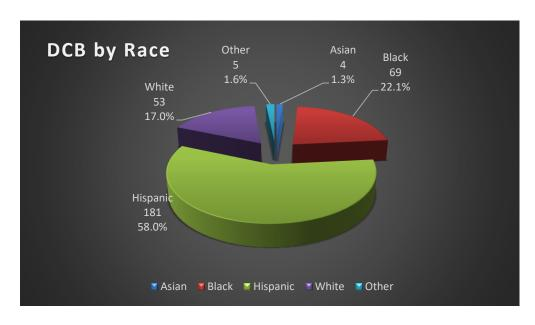
^{* 2020} Census

^{***} Of the 75 reportable force cases, 0 had no age or race data available



^{** 0} persons or 0.0% were listed as 'unknown' (see page 3 for definition of Daily Crime Bulletin - DCB)

DAILY CRIME BULLETIN (WANTED PERSONS) BY RACE LISTINGS – 312

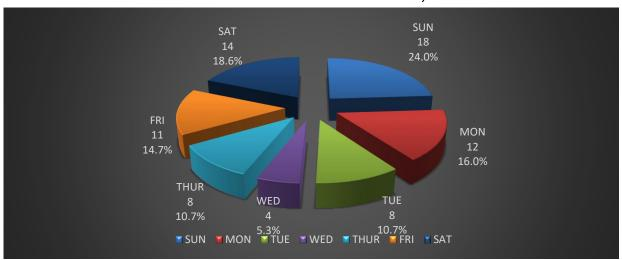


Order by Race: Hispanic - 58.0%
Black - 22.1%
White - 17.0%
Asian - 1.3%
Other - 1.6%

The Daily Crime Bulletin (DCB) is a restricted, law enforcement use only document, issued department wide to all sworn personnel and twelve other local/state agencies to assist in locating/arresting suspects and wanted persons. The DCB is issued seven days a week and typically contains the following information:

- 1) Felonies with known, at-large, suspects
- 2) Wanted parolees
- 3) Officer safety information (vehicle occupants in possession of firearms, possible armed subjects, etc.)

FORCE INCIDENTS BY DAY OF WEEK, CITY-WIDE



Order by Day of the Week:

 Sunday
 24.0%

 Saturday
 18.6%

 Monday
 16.0%

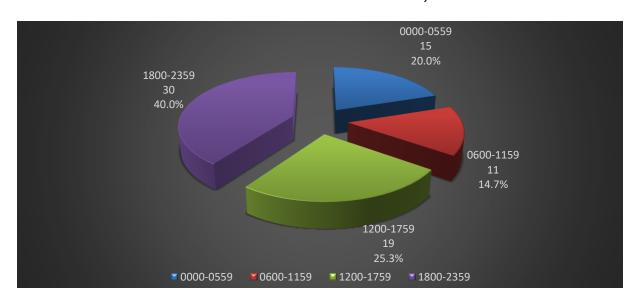
 Friday
 14.7%

 Thursday
 10.7%

 Tuesday
 10.7%

 Wednesday
 5.3%

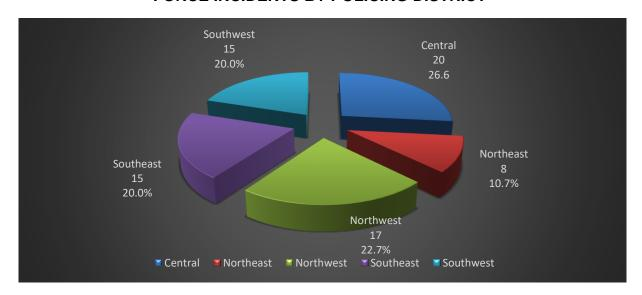
FORCE INCIDENTS BY HOUR OF DAY, CITY-WIDE



Order by Hours of the Day:

1800 to 2359 hrs - 40.0% 0000 to 0559 hrs - 20.0% 1200 to 1759 hrs - 25.3% 0600 to 1159 hrs - 14.7%

FORCE INCIDENTS BY POLICING DISTRICT*



Of the 75 force incidents, 0 were not assigned to a specific district.

Order by District: Central - 26.6%

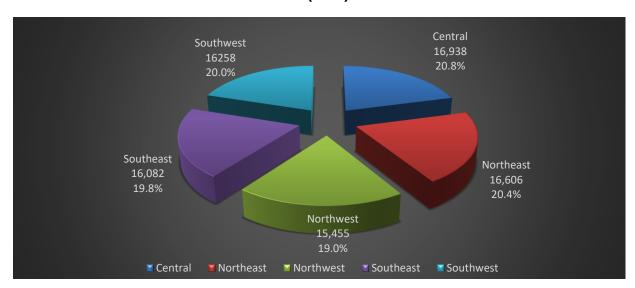
 Northwest
 22.7%

 Southeast
 20.0%

 Southwest
 20.0%

 Northeast
 10.7%

ALL CALLS FOR SERVICE (CFS) BY POLICING DISTRICT*



Of the 81,339 CFS, 0 were not assigned to a specific district.

Order by District: Central - 20.8%

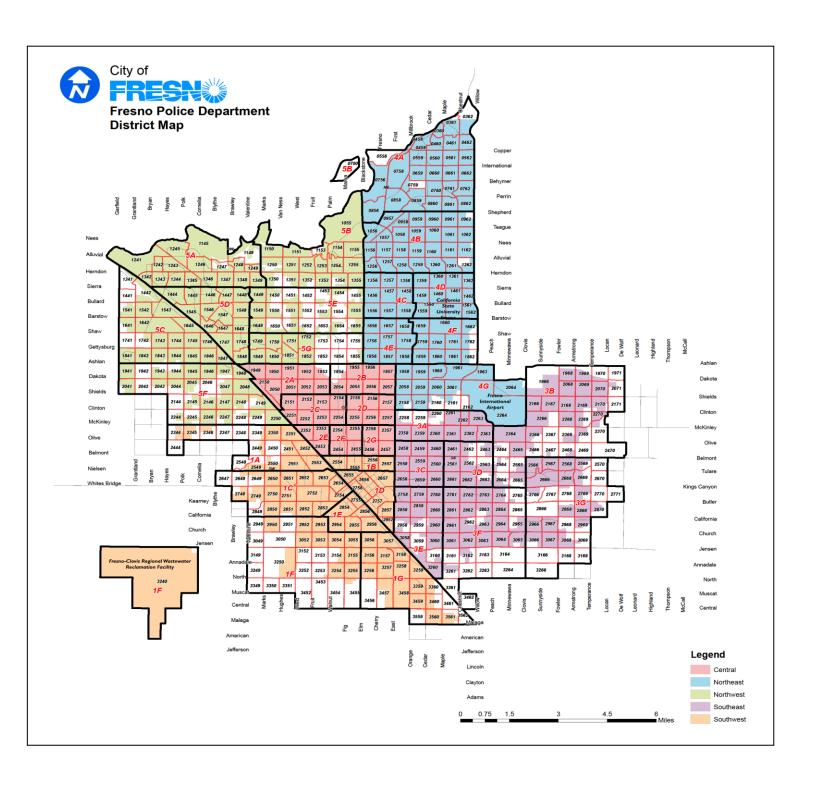
 Northeast
 20.4%

 Southwest
 20.0%

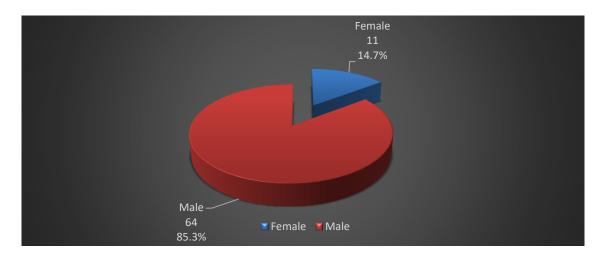
 Southeast
 19.8%

 Northwest
 19.0%

^{*} See page 6 for policing district boundaries.



FORCE INCIDENTS BY GENDER OF SUSPECTS



Of the 75 force incidents, 0 had no gender data available.

REPORTED CRIMES BY AGE AND RACE OF SUSPECTS

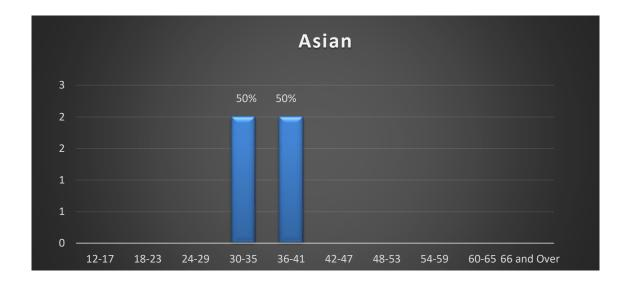
Age Group	Asian	Black	Hispanic	White	Other	TOTAL
12-17	10	124	242	45	8	429
18-23	20	138	360	65	26	609
24-29	39	196	543	125	33	936
30-35	56	219	600	205	38	1,118
36-41	36	153	475	204	40	908
42-47	18	115	319	141	11	604
48-53	9	66	128	77	4	284
54-59	2	54	72	46	4	178
60-65	5	28	25	30	7	95
66 and Over	4	20	14	21	6	65
Total	199	1,113	2,778	959	177	5,226

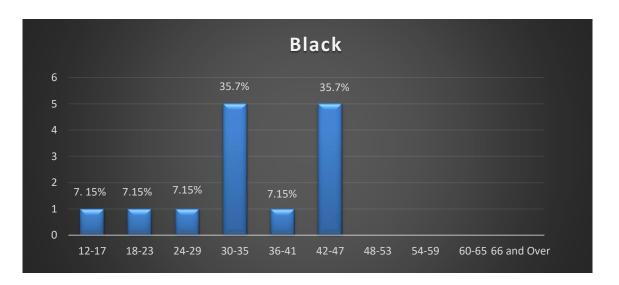
Of the 9,879 reported crime suspects, 5,226 had both age and race data.

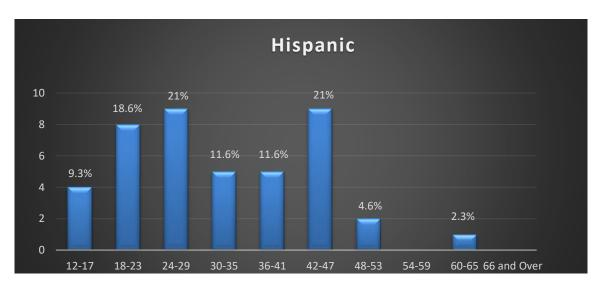
REPORTABLE FORCE INCIDENTS BY AGE AND RACE OF SUSPECTS

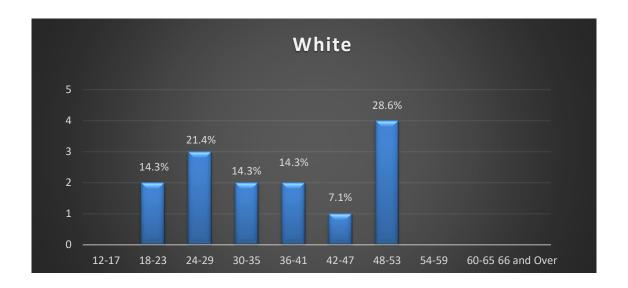
Age Group	Asian	Black	Hispanic	White	Other	TOTAL
12-17		1	4			5
18-23		1	8	2		11
24-29		1	9	3		13
30-35	2	5	5	2		14
36-41	2	1	5	2		10
42-47		5	9	1		15
48-53			2	4		6
54-59						0
60-65			1			1
66 and Over						0
Total	4	14	43	14	0	75

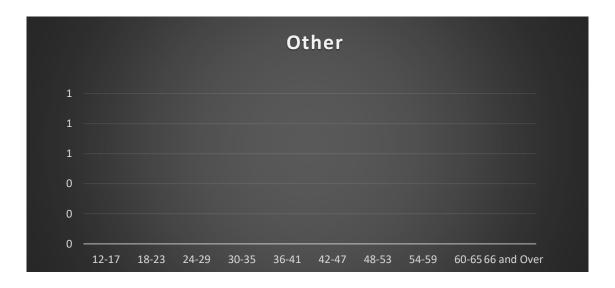
REPORTABLE FORCE INCIDENTS BY AGE AND RACE OF SUSPECTS





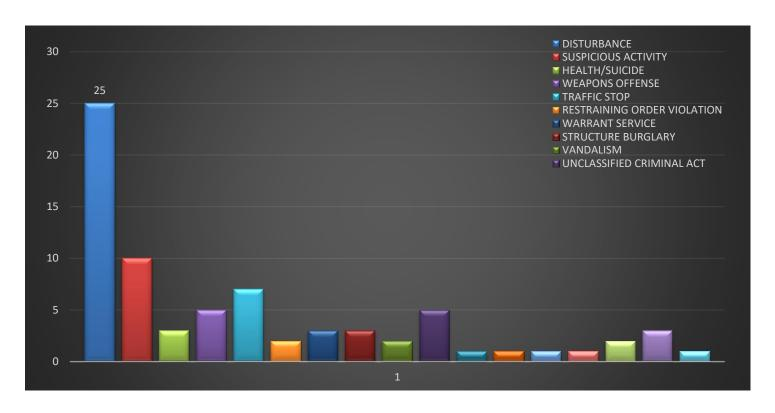






"Other" refers to persons whose race is not defined as Asian, Black, Hispanic or White, i.e. persons from the Pacific Islands or American Indian.

TYPE OF CFS RESULTING IN REPORTABLE FORCE INCIDENTS

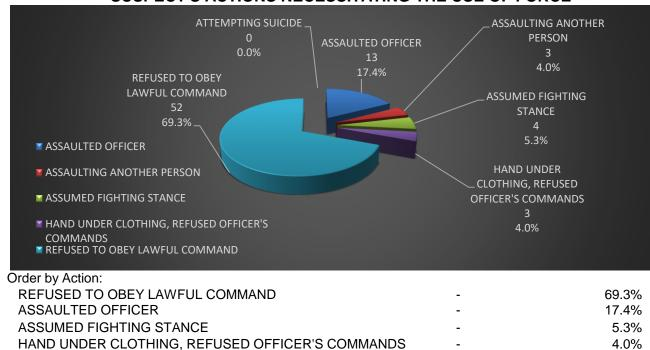


Order by Force Incident Clearance Code:		Force Incidents:	CFS Total:
DISTURBANCE	-	25	13053
SUSPICIOUS ACTIVITY	-	10	11505
HEALTH/SUICIDE	-	3	5285
WEAPONS OFFENSE	-	5	1563
TRAFFIC STOP	-	7	10410
RESTRAINING ORDER VIOLATION	-	2	595
WARRANT SERVICE	-	3	706
STRUCTURE BURGLARY	-	3	4354
VANDALISM	-	2	3439
UNCLASSIFIED CRIMINAL ACT	-	5	169
ASSAULT	-	1	941
MISSING PERSON	-	1	1419
CONTRACT SERVICES	-	1	818
ASSIST CITIZEN OR AGENCY	-	1	2367
ARSON	-	2	47
VEHICLE THEFT		3	1580
TRAFFIC COLLISION		1	3431
TOTAL		75	61682

4.0%

0.0%

SUSPECT'S ACTIONS NECESSITATING THE USE OF FORCE



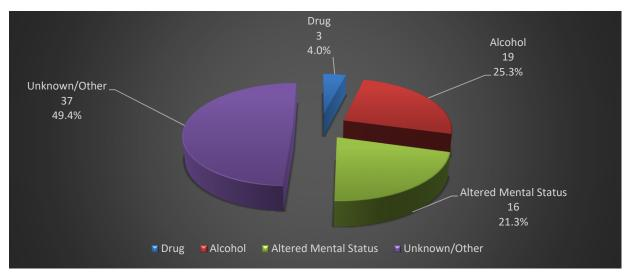
REPORTABLE FORCE INCIDENTS BY TYPE OF CFS AND SUSPECT'S ACTION

ASSAULTING ANOTHER PERSON

ATTEMPTING SUICIDE

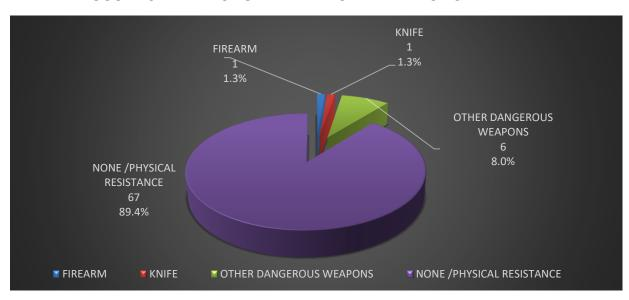
TYPE OF CFS	ASSAULTED OFFICER	ASSAULTING ANOTHER PERSON	ASSUMED FIGHTING STANCE	ATTEMPTING SUICIDE	HAND UNDER CLOTHING, REFUSED OFFICER'S COMMANDS	REFUSED TO OBEY LAWFUL COMMAND
ARSON						2
ASSAULT						2
ASSIST CITIZEN OR AGENCY						1
CHILD ABUSE/NEGLECT						
BUILDING / PATROL CHECK						
CONTRACT POLICING						1
DISTURBANCE	4	2			2	17
FRAUD/FORGERY						
HEALTH/SUICIDE	1					2
MISSING PERSON						1
RESTRAINING ORDER VIOLATION	1					1
ROBBERY						
STRUCTURE BURGLARY			1			2
SUSPICIOUS ACTIVITY	2		1			7
TELEPHONIC OFFENSE						
THEFT						
TRAFFIC COLLISION						
TRAFFIC STOP	2				1	4
UNCLASSIFIED CRIME ACT	1		1			3
VANDALISM						2
VEHICLE THEFT						3
WARRANT SERVICE	1					2
WEAPONS OFFENSE	1	1	1			2
Total	13	3	4	0	3	52

SUSPECT'S CONDITION AT TIME REPORTABLE FORCE APLIED



Some suspects had more than one condition.

SUSPECT WEAPONS WITH REPORTABLE FORCE APPLIED



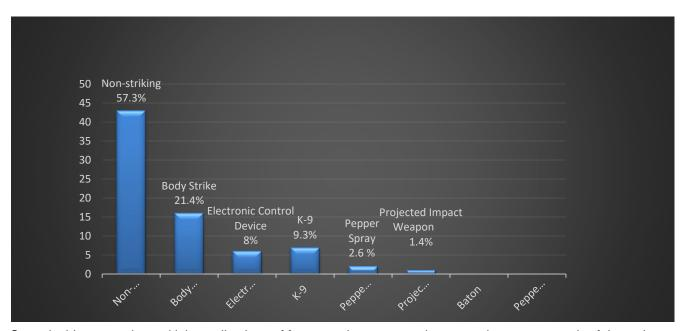
 Order by Weapon:
 NONE
 89.4%

 OTHER
 8.0%

 FIREARM
 1.3%

 KNIFE
 1.3%

REPORTABLE FORCE USED BY OFFICERS



Some incidents require multiple applications of force to take a suspect into custody or stop an unlawful attack.

Order by Force:

Non-striking	-	57.3%
Body Strike	-	21.4%
Electronic Control Device	-	8.0%
K-9	-	9.3%
Pepper Spray	-	2.6%
Projected Impact Weapon	-	1.4%
Baton	-	0.0%
Pepper Projectile System	-	0.0%

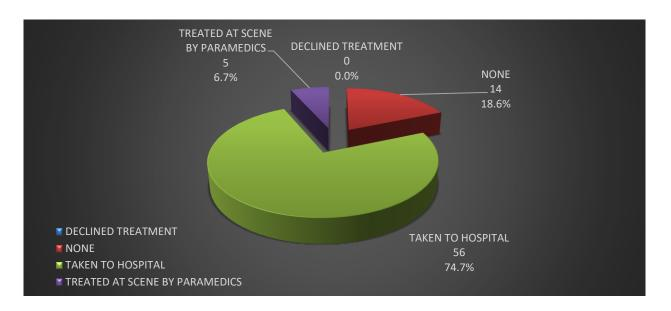
Note: Electronic Control Device is also referred to as a Taser.

Projected Impact Weapons is also referred to as a Less Lethal Shotgun or bean bag gun.

OFFICER SAFETY ISSUES, WEAPON RETENTION

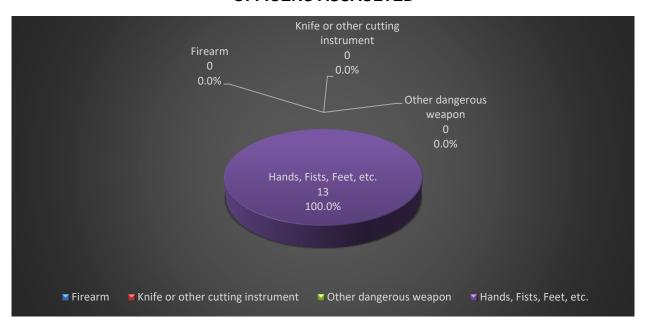
* No incidents occurred this quarter whereby a suspect attempted to remove, or removed an officer's weapon.

SUSPECT MEDICAL REVIEW AFTER REPORTABLE FORCE APPLIED



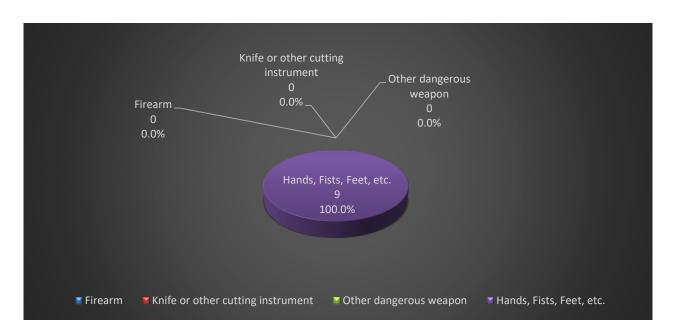
Not all suspects who received medical review were injured. Per Department policy, any person subjected to a chemical agent/mace, electronic control device (Taser), less lethal impact projectile, or any force which causes injury or renders temporary disability to an arrestable subject, is automatically provided medical care by on-scene medical personnel or at a hospital.

OFFICERS ASSAULTED *



13 officers were assaulted.

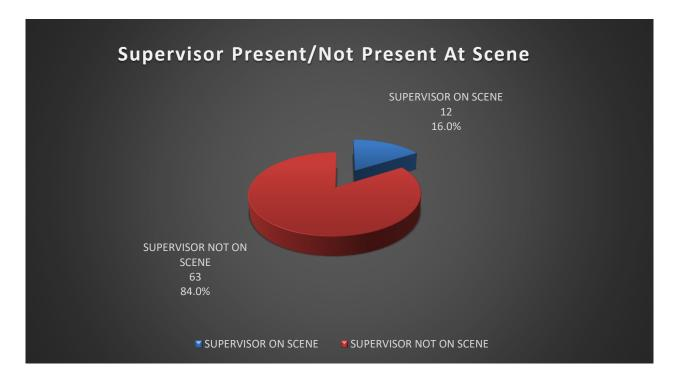
OFFICERS INJURED *



9 officers were injured requiring immediate medical treatment.

Not all incidents, where an officer was injured, involved a use of reportable force, i.e. the suspect gives up after injuring an officer.

SUPERVISOR ON SCENE WHEN REPORTABLE FORCE APPLIED



A supervisor may be enroute to assist an officer on a call; however, the officer may be required to use reportable force prior to the supervisor's arrival. In these circumstances, the supervisor would be considered "not on scene."