CITY OF FRESNO

Preliminary HOUSING ELEMENT ANNUAL PROGRESS REPORT 2021











Regional Task Force for Affordable Housing March 15, 2022

How to Participate -Translation

ALL participants should join a language channel in order to listen to and communicate with all participants



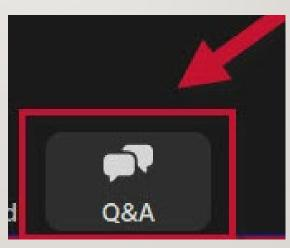
- 1) Select the Interpretation Globe at the bottom of your screen,
- 2) Choose your preferred language.

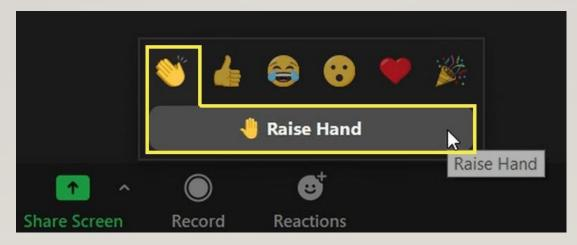
This meeting is being recorded and publically broadcasted.

Participating in today's meeting will be considered consent to be recorded


How to Participate







I. Introduction



Workshop Agenda


- I. Introduction
- 2. What is a Housing Element
- 3. 2021 Housing Element Annual Progress Report
- 4. Next Steps
- 5. Discussion, comment
 - Input on presentation
 - Partner invitation

What is a Housing Element?




HOUSING ELEMENT

- Citywide Housing Plan
- Requires Certification
- 8-Year Cycle
- www.fresno.gov/housing element




PURPOSE:

To provide the City of Fresno with a coordinated and comprehensive strategy for promoting the production of safe, decent and affordable housing for all community residents.




2021 Annual Progress Report




Housing Element Annual Progress Report





Housing Element Objectives



Objective I Land for Housing Programs I-3



Objective 2
Affordable
Housing
Programs 4-11



Objective 3
Remove
Government
Constraints
Programs 12-19



Objective 4
Conserve
Existing
Housing
Programs 20-25



Objective 5
Equal Housing
Opportunity
Programs 26-28

Objective I

Adequate Sites to Accommodate a Range of Housing Types & Affordability Levels

- Program I:Adequate Sites
- Program 2: Residential Densities on Identified Sites
- Program 3: Annual Reporting Program

Program I: Land for Housing

Objective 1:
Adequate Sites
to
Accommodate
a Range of
Housing Types
& Affordability
Levels

- Regional Housing Needs Allocation (RHNA)
 - Planning goal to meet housing demand
 - Divided up by affordability levels

Housing Sites Inventory

Extremely/very low-income 5,666 units households 3,289 units Low-income households Moderate Income households 11,039 Above-moderate income households 23,565 **TOTAL Housing Sites Capacity**

Housing Sites Inventory Status

RHNA vs. Building Permits Issued

	T. I. COLE					
	Total RHNA	2015- 2019	2020	2021	Total	Remaining RHNA
Extremely/ Very Low	5,666	489*	68	92	649*	5,017
Low	3,289	285*	-	25	310*	2,979
Moderate	3,571	1,505	-	11	1,516	2,055
Above Moderate	11,039	7,099	2,184	2,134	11,417	-
Total	23,565	9,378	2,252	2,262	13,892	10,051

^{*} Includes deed-restricted affordable units

Programs 1, 2

Objective 1:
Adequate Sites
to
Accommodate
a Range of
Housing Types
& Affordability
Levels

Adequate sites maintained. The City continues to have surplus capacity across all income categories.

Housing Production

Planning Entitlement Applications

Planning Entitlements
Completed

Building Permits Issued

Constructed Units

Housing Development Applications Processed

Housing Units by Affordability Level (2020)

	Extremely/ Very Low*	Low*	Moderate	Above Moderate	Total
Planning Applications submitted	68	2	-	2,575	2,645
Planning Entitlements completed	-	2	П	1,528	1,531
Building Permits issued	68	-	-	2,184	2,252
Constructed Units	85	-	-	1139	1,224

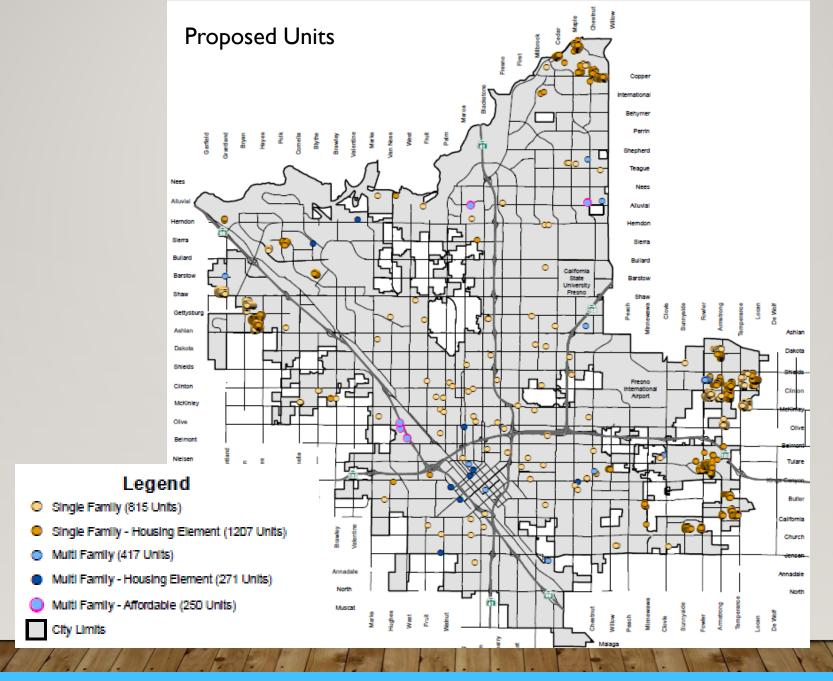
^{*}Affordability based on deed restrictions and the state density bonus program

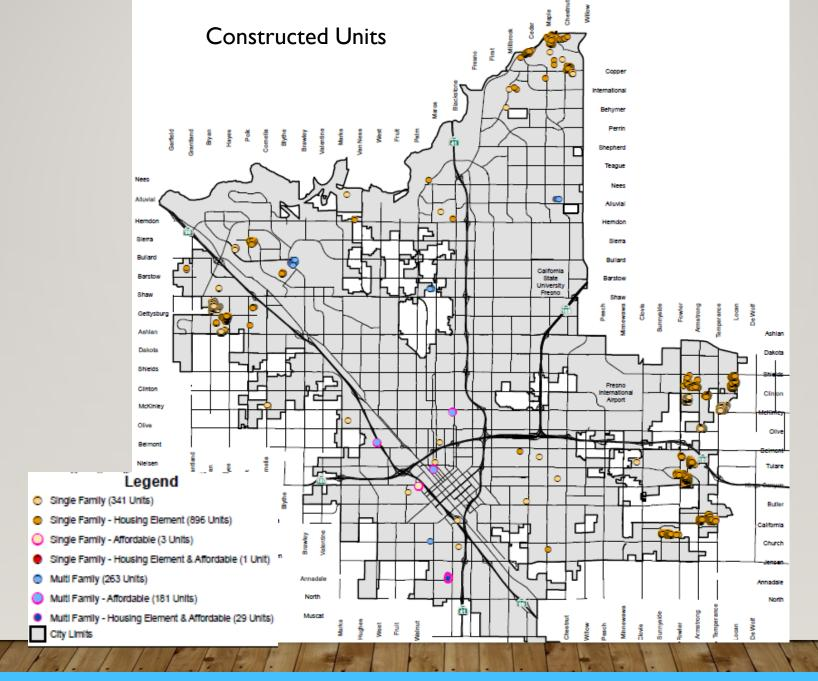
Housing Development Applications Processed

Housing Units by Affordability Level (2021)

	Extremely/ Very Low*	Low*	Moderate	Above Moderate	Total
Planning Applications submitted	195	55	-	2,859	3,109
Planning Entitlements completed	95	30	-	2,241	2,366
Building Permits issued	92	25	П	2,134	2,252
Constructed Units	115	99	-	1500	1,714

^{*}Affordability based on deed restrictions and the state density bonus program





Objective 2

Assist in the **Development** of Housing to meet the needs of extremely low-, very low-, low- and moderateincome households

- Program 4: Density Bonus Programs
- Program 5: Housing Funding Sources
- Program 6: Partnerships with Affordable Housing Developers
- Program 7: Special Needs Housing
- Program 8: Home Buyer Assistance
- Program 9: Homeless Assistance
- Program IOA: Mobile Home Parks
- Program I0B: Housing Choice Vouchers
- Program II: Fresno Green

Program 4: Density Bonus

Assist in the **Development** of Housing to meet the needs of extremely low-, very low-, low- and moderatehouseholds

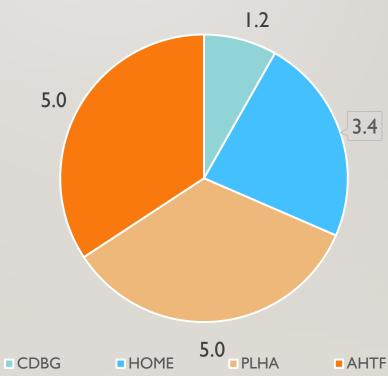
The Link at Blackstone & McKinley - 88 MF units



Program 5: Housing Funding

Assist in the Development of Housing to meet the needs of extremely low-, very low-, low- and moderatehouseholds

Annual Funding (Millions)
Total: 14.6 Million



Program 5: Housing Funding

Assist in the **Development** of Housing to meet the needs of extremely low-, very low-, low- and moderate-

One-Time:

- Local Early Action Planning Grant: \$750,000
- American Rescue Plan \$21 M

Program 6: Partnerships

Assist in the Development of Housing to meet the needs of extremely low-, very low-, low- and moderatehouseholds



working in Fresno and Madera counties



Integrated Community Development







Program 6: Partnerships

Assist in the Development of Housing to meet the needs of extremely low-, very low-, low- and moderatehouseholds

Self-Help Enterprises





Program 6: Partnerships

Integrated Community Development



Program 8: Home Buyer Assistance

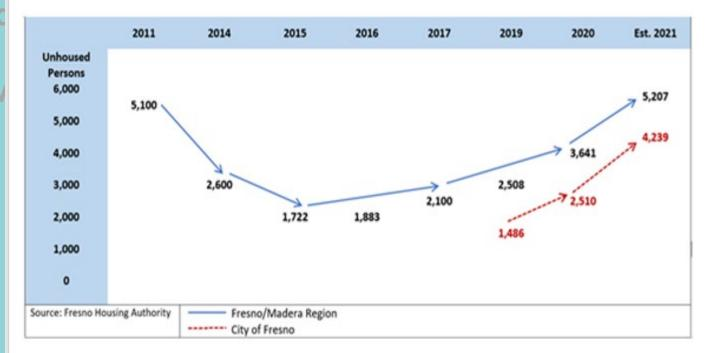
Assist in the Development of Housing to meet the needs of extremely low-, very low-, low- and moderatehouseholds

- Downpayment Assistance Program
- \$2.4 M
- Permanent Local Housing Allocation Program (PHLA)
- Awaiting approval from the State

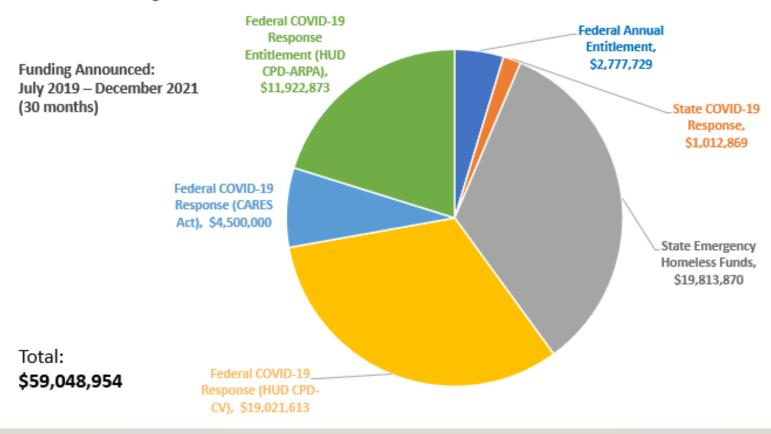
Program 7/8: Special Needs and Homeless Assistance

Assist in the Development of Housing to meet the need of extremely low-, very low low- and moderate-

Recent History of Homeless Population in the Fresno/Madera Community



What funding has The City of Fresno received?



Outcomes Achieved-Milestones

There are four milestones that characterize our last two years of progress:

- Triage Centers
- COVID Response
- Motel Conversion
- Project OffRamp



Outcomes Achieved-Statistics

City of Fresno Homelessness Programs



8,019

Persons assisted with one or more services for unsheltered persons utilizing City of Fresno funds



510

Beds added to the system



2,793

Unduplicated persons assisted with overnight shelter, triage, or bridge housing



4,017

Persons have exited the system



1,039

Exits to permanent housing

Program IOA: Mobile Home Parks

Assist in the Development of Housing to meet the needs of extremely low-, very low-, low- and moderatehouseholds

- \$800K available for rehabilitation
- Mobile Home Park Act
- Mobile Home Park Assessment



Program 10B: Housing Choice Vouchers

Assist in the **Development** of Housing to meet the needs of extremely low-, very low-, low- and moderatehouseholds

- Landlord outreach workshops held in December, 2021
- Reached 45 landlords
- 120 Housing Choice Vouchers in High Opportunity Areas (1.15%)

Objective 3

- Program I2: Downtown Development
- Program I2A: Downtown Displacement
- Program 13: Home Energy Tune-Up
- Program I4: Expedited Processing/ Business Friendly
- Program 15: Development Incentives
- Program 16: Large/Small Lot Development
- Program I6A: Housing State Laws
- Program 17: Agricultural Employee Housing
- Program 18: Infrastructure Priority
- Program 19:Water/Sewer Service Providers

Program 12: Downtown Development

- 13 single-family homes in planning process,
 9 built;
- I I accessory dwelling units in planning process; 2 built
- 206 apartment units in planning process; 2 built;
- 4 hotel conversions into living units with 127 units in planning process; 84 built.
- I mobile home built

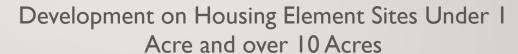
Program I2A: Downtown Displacement

- Anti-Displacement Task Force held 4 meetings to continue guiding the City's antidisplacement efforts
- 2 workshops and 4 Community Study
 Sessions were held to consider the Here to
 Stay Report and companion Public Comment
 Report authored by the Thrivance Group
- In December, 2021, the Anti-Displacement
 Task Force identified top policy priorities for consideration by Planning Commission and City Council

Program 14: Expedited Processing

- Preapplication assistance provided to
 79 housing projects
- 97 projects received fee reductions
- 6 projects received fee waivers
- 12 of 25 downtown projects streamlined
- I I new staff hired in planning department to streamline reviews
- Developing standard plans for ADUs

Program 16: Small/Large Lots





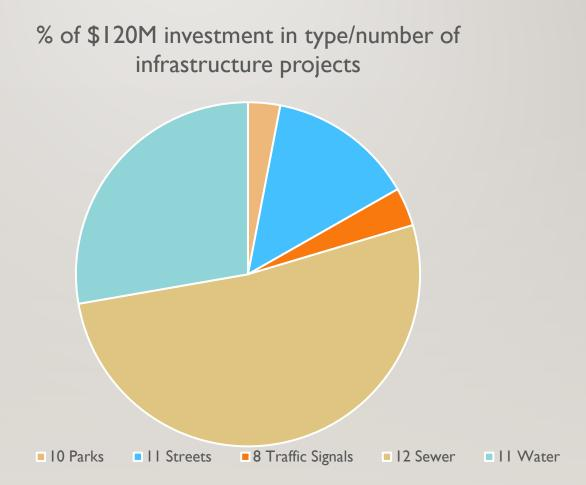
Objective 4

- Program 20: Code Enforcement
- Program 21: Neighborhood
 Infrastructure
- Program 22: Housing Rehabilitation
- Program 23: Franchise Tax Board Building Code Program
- Program 24:At-Risk Housing
- Program 25: Police Services

Program 20: Code Enforcement

- II, 225 cases addressed
- 17,904 waste tires collected
- 335 vacant building/waste weed abatements and alley clean-ups completed
- 525 vacant lots brought into compliance
- II3 illegal dumping citations issued
- The School Area Team reached 20 school areas and received an Innovative Program of the Year Award from the California Association of Code Enforcement Officers.
- 86,350 rental units registered with the Proactive Rental Housing Improvement Program

Program 21: Neighborhood Infrastructure



Program 22: Housing Rehabilitation

- 30 home rehabilitations for low/moderate-income homeowners completed in 2020 and 2021.
 Supported by:
 - \$1.4M in CDBG funds
 - \$800,000 in Permanent Local Housing Allocation funds

Objective 5

Equal Housing Opportunity

- Program 26: Fair Housing Services
- Program 27: Equitable Communities
- Program 28: Relocation Services



Program 26: Fair Housing Services

Equal Housing Opportunity

- The City allocated \$85,000 in funding to the organizations below to conduct fair housing activities:
 - Fresno Interdenominational Refugee Ministries (FIRM)
 - Resources for Independence Central Valley (RICV)
- Eviction Protection Program

Program 27: Equitable Communities

Equal Housing Opportunity

Capital improvement investments continue in CDBG-eligible neighborhoods

Yosemite Middle School

Burroughs Elementary

Ericson Elementary West Fresno Elementary

Webster Elementary

Program 27: Equitable Communities

Equal Housing Opportunity

- 28.5% of PLHA funding focused on affordable rental housing and singlefamily housing in High Opportunity Areas
- Development of human capital/job training opportunities through various community organizations
- Transform Fresno-\$66M investment in 20+ projects in Southwest Fresno, Chinatown and Downtown

Next Steps



Next Steps

- 2021 Housing Element Annual Progress Report will be posted online www.fresno.gov/HousingElement after April 1, 2022.
- Housing Element Annual Progress Report will be scheduled for the City Council in April, 2022

Email: Sophia.pagoulatos@fresno.gov

- For more information on City of Fresno housing programs, call 621-8300
- For Self Help Housing, contact 651-1000 or email <u>info@selfhelpenterprises.org</u>

Discussion, Comment, Q & A



