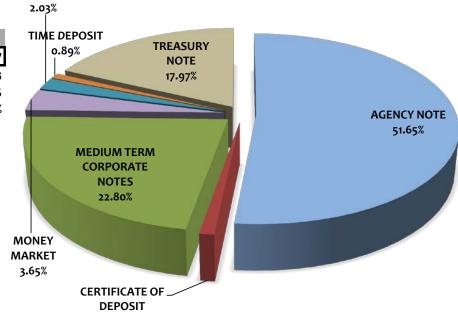


ASSET ALLOCATION	
------------------	--

					Yield to
Assets	<b>Current Par Value</b>	<b>Current Book Value</b>	<b>Market Value</b>	Mkt/Book	Maturity
AGENCY NOTE	\$255,040,000	\$255,009,298	\$250,359,517	98.18%	1.93%
CERTIFICATE OF DEPOSIT	\$5,000,000	\$5,000,000	\$4,992,722	99.85%	1.45%
MEDIUM TERM CORPORATE NOTES	\$113,000,000	\$112,536,612	\$111,443,390	99.03%	2.52%
MONEY MARKET	\$18,000,000	\$18,000,000	\$18,000,000	100.00%	1.87%
STATE POOL	\$10,026,475	\$10,026,475	\$10,026,475	100.00%	2.04%
TIME DEPOSIT	\$4,400,000	\$4,400,000	\$4,400,000	100.00%	1.78%
TREASURY NOTE	\$90,000,000	\$88,715,577	\$88,272,400	99.50%	2.28%
Totals	\$495,466,475	\$493,687,961	\$487,494,504	98.75%	2.12%

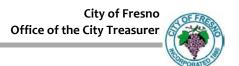
STATE POOL

Portfolio Breakdown & Statistics August 31, 2018 August 31, 2017 AMORTIZED COST \$493,687,961 \$387,727,043 685 **AVERAGE DAYS TO MATURITY** 773 1.98% 1.35% **CURRENT MONTH RETURN ON INVEST EARNED INTEREST-CURR MONTH** \$850,050 \$456,599 **EARNED INTEREST** \$1,703,872 \$931,843



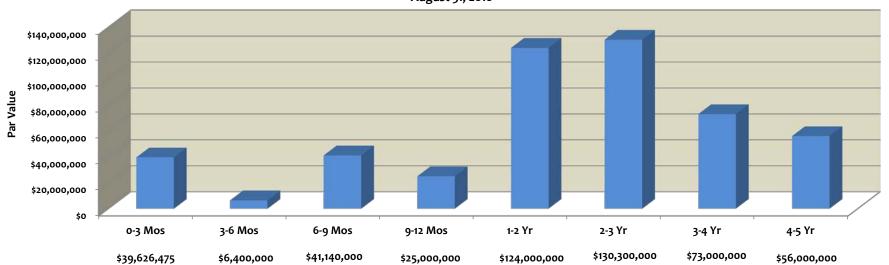
**Pooled Portfolio Composition by Book Value** 

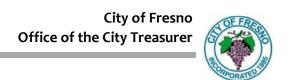
1.01%



MATURITY DISTRIBUTION									
Current Par Value	o-3 Mos	3-6 Mos	6-9 Mos	9-12 Mos	1-2 Yr	2-3 Yr	3-4 Yr	4-5 Yr	Totals
AGENCY NOTE		\$5,000,000	\$4,740,000	\$25,000,000	\$70,000,000	\$85,300,000	\$44,000,000	\$21,000,000	\$255,040,000
CERTIFICATE OF DEPOSIT	\$5,000,000								\$5,000,000
MEDIUM TERM CORPORATE NOTES	\$5,000,000		\$30,000,000		\$24,000,000		\$24,000,000	\$30,000,000	\$113,000,000
MONEY MARKET	\$18,000,000								\$18,000,000
STATE POOL	\$10,026,475								\$10,026,475
TIME DEPOSIT	\$1,600,000	\$1,400,000	\$1,400,000						\$4,400,000
TREASURY NOTE			\$5,000,000		\$30,000,000	\$45,000,000	\$5,000,000	\$5,000,000	\$90,000,000
Totals	\$39,626,475	\$6,400,000	\$41,140,000	\$25,000,000	\$124,000,000	\$130,300,000	\$73,000,000	\$56,000,000	\$495,466,475
% of Portfolio	8.00%	1.29%	8.30%	5.05%	25.03%	26.30%	14.73%	11.30%	100.00%

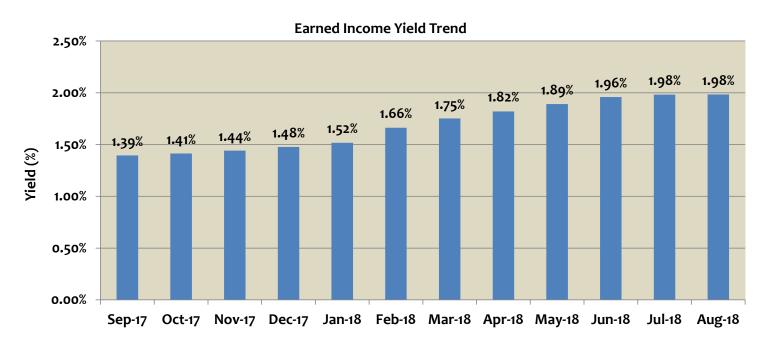
## Maturity Distribution August 31, 2018





## **PORTFOLIO - EARNED INCOME YIELD**

	Earned
	Income
Month	Yield
Sep-17	1.39%
Oct-17	1.41%
Nov-17	1.44%
Dec-17	1.48%
Jan-18	1.52%
Feb-18	1.66%
Mar-18	1.75%
Apr-18	1.82%
May-18	1.89%
Jun-18	1.96%
Jul-18	1.98%
Aug-18	1.98%



In accordance with State Law, the Finance Director certifies that the securities held in the City Investment Portfolio, comply with City policies. The Finance Director further certifies that the City has Operating Funds available to meet its expenditure requirements for the next six months.

**Amortized Cost** - the total amount at which investments are carried on the City books. This amount includes the amortization and accretion of premiums and discounts, respectively.

Market Value - the total amount at which investments are being sold in the market. Market prices are provided by the Bank of New York.

Maturity Value - (also referred to as "par value") the total amount of the face or stated value of the investments at maturity.

**Average Days to Maturity** - the average time in days left in the maturity of the investments.

Monthly Yield - the rate of return on investments as expressed in a percentage.

**Earned Interest** - the amount of income realized by all investments.

Medium Term Corporate Not

HSBC USA INC

4,913,250.00 0.982650

5,000,000.00

5,000,000.00

Agency Note	Issuer	CUSIP	Coupon Rate	Yield Matur	Purchase Date	Maturity Date	Ending Par Val/Shares	Amor Value On 08/31/18	Ending Market Val	Ending Unit Price
agency Note	FED FARM CREDIT BANK	3133EFWB9	2.407	2.4442	01/22/16	01/22/21	5,000,000.00	5,000,000.00	5,040,000.00	1.00800
gency Note	FED FARM CREDIT BANK	3133EGLH6	1.420		07/12/16	01/12/21	10,000,000.00	10,000,000.00	9,700,400.00	0.97004
gency Note	FED FARM CREDIT BANK	3133EGLG8	1.370	1.3823	07/13/16	10/13/20	10,000,000.00	9,996,988.44	9,722,200.00	0.97222
gency Note	FED FARM CREDIT BANK	3133EHKW2	2.000	2.0000	05/25/17	02/25/22	5,000,000.00	5,000,000.00	4,854,100.00	0.97082
gency Note	FED FARM CREDIT BANK	3133EG2A2	1.390		06/20/17	12/27/18	2,000,000.00	1,999,868.03	1,994,160.00	0.99708
gency Note	FED HOME LOAN BANK	3130A7CL7	1.690		03/04/16	02/26/21	600,000.00	599,538.88	582,426.00	0.97071
gency Note	FED HOME LOAN BANK	3130A7QK4	1.700		04/26/16	04/26/21	10,000,000.00	10,000,000.00	9,727,700.00	0.97277
gency Note	FED HOME LOAN BANK	3130A86L2	1.200	-	06/10/16	03/01/19	4,740,000.00	4,740,000.00	4,714,735.80	0.99467
gency Note	FED HOME LOAN BANK	3130A9F89	1.625		09/30/16	09/30/21	10,000,000.00	10,000,000.00	9,609,900.00	0.96099
gency Note	FED HOME LOAN BANK	313376BR5	1.750	_	06/20/17	12/14/18	3,000,000.00	3,006,482.03	2,995,890.00	0.99863
gency Note	FED HOME LOAN BANK	3130ACF66	2.150		09/26/17	09/26/22	6,000,000.00	6,002,714.16	5,817,600.00	0.96960
gency Note	FED HOME LOAN BANK	3134GBH21	1.700		09/29/17	09/29/20	3,000,000.00	2,999,121.29	2,937,390.00	0.97913
gency Note	FED HOME LOAN BANK	3130A3KM5	2.500		12/27/17	12/09/22	5,000,000.00	5,039,091.39	4,931,350.00	0.98627
gency Note	FED HOME LOAN BANK	3130ADMR0	2.250	-	02/15/18	05/15/20	10,000,000.00	10,000,000.00	9,926,800.00	0.99268
gency Note	FED HOME LOAN BANK	3130ACAT1	1.950	-	02/27/18	09/13/22	4,000,000.00	3,994,380.31	3,998,440.00	0.99961
gency Note	FED HOME LOAN MORT CORP	3134G9UM7	1.500		06/30/16	06/30/21	10,000,000.00	10,000,000.00	9,716,700.00	0.97167
gency Note	FED HOME LOAN MORT CORP	3134G9WV5	1.300		07/07/16	01/07/20	15,000,000.00	15,000,000.00	14,743,350.00	0.98289
gency Note	FED HOME LOAN MORT CORP	3134GAMB7	1.375	-	10/06/16	07/06/20	10,000,000.00	10,000,000.00	9,775,800.00	0.97758
gency Note	FED HOME LOAN MORT CORP	3134GBMX7	2.020		05/24/17	11/24/21	10,000,000.00	10,000,000.00	9,713,000.00	0.97130
gency Note	FED HOME LOAN MORT CORP	3134GBNJ7	2.125		05/25/17	05/25/22	10,000,000.00	9,995,957.97	9,717,500.00	0.97175
gency Note	FED HOME LOAN MORT CORP	3134G8Y29	1.375		04/28/16	04/28/21	12,000,000.00	11,985,415.05	11,766,000.00	0.98050
gency Note	FED HOME LOAN MORT CORP	3134G8L31	1.500		02/26/16	02/26/21	5,000,000.00	4,999,365.22	4,941,600.00	0.98832
gency Note	FED HOME LOAN MORT CORP	3134G9HW0	1.250		05/26/16	11/26/19	10,000,000.00	10,000,000.00	9,840,200.00	0.98402
gency Note	FED HOME LOAN MORT CORP	3134GBET5	1.800	-	03/20/10	04/13/20	5,000,000.00	4,964,876.84	4,936,700.00	0.98734
gency Note	FED HOME LOAN MORT CORP	3134GBX56	2.250		01/20/18	11/24/20	10,000,000.00		9,908,100.00	0.99734
gency Note	FED HOME LOAN MORT CORP	3134GSFC4	3.000	-	01/30/18	02/24/23	5,000,000.00	9,985,498.13 5,000,000.00	4,973,450.00	0.99469
igency Note	FED HOME LOAN MORT CORP	3134GSMZ5	3.000	-	05/23/18	02/24/23	5,000,000.00			0.99409
agency Note	FED HOME LOAN MORT CORP	3134GSLW3	-	-	05/23/18	05/24/23		5,000,000.00	4,999,900.00	0.99998
• ,	FEDERAL NAT MORTGAGE ASSOC		3.050 1.250		09/30/16	03/30/20	5,000,000.00	5,000,000.00 10,000,000.00	4,999,900.00 9,791,600.00	
Agency Note	FEDERAL NAT MORTGAGE ASSOC	3136G4DB6	-	-			, ,		27. 2 7	0.97916
Agency Note	FEDERAL NAT MORTGAGE ASSOC	3136G4DA8	1.200		09/30/16	12/30/19	10,000,000.00	10,000,000.00	9,802,600.00	0.98026
Agency Note		3136G3DV4	1.750	-	03/30/16	03/30/21	5,000,000.00	5,000,000.00	4,854,500.00	0.97090
Agency Note	FEDERAL NAT MORTGAGE ASSOC	3136G37H2	1.500	-	09/30/16	03/30/21	4,700,000.00	4,700,000.00	4,562,525.00	0.97075
gency Note	FEDERAL NAT MORTGAGE ASSOC	3135GoK93	1.250	-	06/28/16	06/28/19	15,000,000.00	15,000,000.00	14,857,800.00	0.99052
gency Note	FEDERAL NAT MORTGAGE ASSOC	3135GoK93	1.250		06/28/16	06/28/19	10,000,000.00	10,000,000.00	9,905,200.00	0.99052
	Total Count 34		1.699	1.9300			255,040,000.00	255,009,297.74	250,359,516.80	0.98164
Certificate of Deposit	Issuer	CUSIP	Coupon	Yield	Purchase	Maturity	Ending	Amor Value On	Ending	Ending
			Rate	Matur	Date	Date	Par Val/Shares	08/31/18	Market Val	Unit Price
ertificate of Deposit	WELLS FARGO BANK	949763KU9	1.450	1.4500	10/13/17	11/13/18	5,000,000.00	5,000,000.00	4,992,722.10	0.99854
	Total Count 1		1.450	1.4500			5,000,000.00	5,000,000.00	4,992,722.10	0.99854
Modium Torm Comparets N-1-		CHEID	Courses	Violal	Durches	Maturitus	Ending	Amor Value On	Ending	Ending
Medium Term Corporate Note	Issuer	CUSIP	Coupon Rate	Yield Matur	Purchase Date	Maturity Date	Ending Par Val/Shares	Amor Value On 08/31/18	Ending Market Val	Ending Unit Price
ledium Term Corporate Not	BANK OF AMERICA	06051GFZ7	2.503		01/29/18	10/21/22	5,000,000.00	4,914,549.00	4,811,750.00	0.96235
Medium Term Corporate Not	CATERPILLAR, INC.	14913QAA7	2.400		01/29/18	06/06/22	5,000,000.00	4,952,671.76	4,866,250.00	0.97325
Medium Term Corporate Not	CREDIT SUISSE	22548QG74	2.000	-	09/20/16	09/20/21	5,000,000.00	5,000,000.00	4,758,700.00	0.95174
Medium Term Corporate Not	GENERAL ELECTRIC CORP	36962G6S8			09/20/16	09/20/21		4,995,976.89	4,933,400.00	
iedidiri rellii Colpolate Not	GLINLINAL LLLCTRIC CORF	209020030	3.100	5.1193	01/29/10	01/09/23	5,000,000.00	4,990,9/0.09	4,933,400.00	0.90000

2.250 2.6128 11/15/17

11/15/22

40435FLJ4

Medium Term Corporate Not	HSBC USA INC	40435FWK9	3.000		05/02/18	05/02/23	10,000,000.00	10,000,000.00	9,956,900.00	0.995690
Medium Term Corporate Not	IBM CREDIT CORP	44932HAC7	2.200	2.3040	09/15/17	09/08/22	6,000,000.00	5,973,469.07	5,760,960.00	0.960160
Medium Term Corporate Not	JP MORGAN CHASE	48127HAA7	2.200	2.1903	03/04/16	10/22/19	3,000,000.00	3,000,425.49	2,981,850.00	0.993950
Medium Term Corporate Not	JP MORGAN CHASE	48125LRF1	1.450		06/29/17	09/21/18	5,000,000.00	4,997,618.47	4,998,450.00	0.999690
Medium Term Corporate Not	MERCK & CO INC	58933YAS4	1.850	2.5572	06/01/18	02/10/20	5,000,000.00	4,948,286.44	4,941,000.00	0.988200
Medium Term Corporate Not	MOBIL CORPORATION	30231GAP7	1.708	2.3320	04/03/18	03/01/19	5,000,000.00	4,979,591.11	4,983,050.00	0.996610
Medium Term Corporate Not	ROYAL BANK OF CANADA	780082AA1	1.875		01/16/18	02/05/20	10,000,000.00	9,937,682.21	9,854,900.00	0.985490
Medium Term Corporate Not	ROYAL BANK OF CANADA	78010USN8	2.150	1.9500	11/17/14	03/15/19	5,000,000.00	5,009,855.54	4,991,300.00	0.998260
Medium Term Corporate Not	ROYAL BANK OF CANADA	78010UWM5	2.837	3.1023	09/30/14	09/30/19	6,000,000.00	5,996,905.89	6,040,980.00	1.006830
Medium Term Corporate Not	ROYAL BANK OF CANADA	78012KNL7	1.625	2.5606	03/19/18	04/15/19	5,000,000.00	4,954,101.85	4,970,900.00	0.994180
Medium Term Corporate Not	ROYAL BANK OF CANADA	78010USN8	2.150		11/21/14	03/15/19	5,000,000.00	5,009,755.54	4,991,300.00	0.998260
Medium Term Corporate Not	TOYOTA MOTOR CREDIT CORP	89236TDD4	2.000	1.5166	05/09/16	04/26/19	10,000,000.00	9,998,296.58	9,931,300.00	0.993130
Medium Term Corporate Not	TOYOTA MOTOR CREDIT CORP	89236TCQ6	2.800	3.1012	04/19/18	07/13/22	3,000,000.00	2,966,253.67	2,958,300.00	0.986100
Medium Term Corporate Not	U.S. BANCORP	91159HHP8	2.625	3.2771	05/24/18	01/24/22	5,000,000.00	4,893,015.79	4,905,400.00	0.981080
Medium Term Corporate Not	WELLS FARGO BANK	949746SK8	3.069	3.0299	01/30/18	01/24/23	5,000,000.00	5,008,156.35	4,893,450.00	0.978690
	Total Count 20		2.287	2.5167			113,000,000.00	112,536,611.65	111,443,390.00	0.986225
Money Market	Issuer	CUSIP	Coupon	Yield	Purchase	Maturity	Ending	Amor Value On	Ending	Ending
			Rate	Matur	Date	Date	Par Val/Shares	08/31/18	Market Val	Unit Price
Money Market	FIDELITY INVESTMENTS		1.870	1.8702	12/10/90	Open	18,000,000.00	18,000,000.00	18,000,000.00	1.000000
	Total Count 1		1.870	1.8702			18,000,000.00	18,000,000.00	18,000,000.00	1.000000
State Pool	Issuer	CUSIP	Coupon	Yield	Purchase	Maturity	Ending	Amor Value On	Ending	Ending
			Rate	Matur	Date	Date	Par Val/Shares	08/31/18	Market Val	Unit Price
State Pool	STATE OF CALIFORNIA		2.040	2.0400	01/01/88	Open	7,741,078.01	7,741,078.01	7,741,078.01	1.000000
State Pool	STATE OF CALIFORNIA		2.040	2.0400	11/30/01	Open	2,285,396.60	2,285,396.60	2,285,396.60	1.000000
	Total Count 2		2.040	2.0400			10,026,474.61	10,026,474.61	10,026,474.61	1.000000
		augin.	-	ve 11			- "		- "	
Time Deposit	Issuer	CUSIP	Coupon	Yield	Purchase	Maturity	Ending	Amor Value On	Ending	Ending
			Rate	Matur	Date	Date	Par Val/Shares	08/31/18	Market Val	Unit Price
Time Deposit	PREMIER VALLEY BANK		2.059		03/29/18	03/28/19	1,400,000.00	1,400,000.00	1,400,000.00	1.000000
Time Deposit	PREMIER VALLEY BANK		1.518		11/16/17	11/15/18	1,600,000.00	1,600,000.00	1,600,000.00	1.000000
Time Deposit	PREMIER VALLEY BANK		1.794		01/18/18	01/17/19	1,400,000.00	1,400,000.00	1,400,000.00	1.000000
	Total Count 3		1.778	1.7780			4,400,000.00	4,400,000.00	4,400,000.00	1.000000
Traggury Note	Issuer	CUSIP	Coupon	Yield	Purchase	Maturitu	Ending	Amor Value On	Ending	Ending
Treasury Note	issuei	COSIF	Coupon Rate	Matur	Date	Maturity Date	Par Val/Shares	08/31/18	Ending Market Val	Ending Unit Price
Tues a constitution	LLC TREACHRY	0 to 0 a 0 VI I 0					•			
Treasury Note	U.S. TREASURY	912828XH8	1.625		01/18/18	06/30/20	5,000,000.00	4,954,529.04	4,911,150.00	0.982230
Treasury Note	U.S. TREASURY	912828WY2	2.250		04/02/18	07/31/21	5,000,000.00	4,974,619.22	4,938,300.00	0.987660
Treasury Note	U.S. TREASURY	912828Q29	1.500		04/25/18	03/31/23	5,000,000.00	4,703,272.95	4,735,550.00	0.947110
Treasury Note	U.S. TREASURY	912828M98	1.625	_	01/17/18	11/30/20	5,000,000.00	4,942,068.70	4,888,300.00	0.977660
Treasury Note									4,893,550.00	0.978710
•	U.S. TREASURY	912828F96	2.000	2.7218		10/31/21	5,000,000.00	4,884,239.13		
Treasury Note	U.S. TREASURY	912828C65	1.625	1.3304	03/20/17	03/31/19	5,000,000.00	5,014,583.91	4,980,850.00	0.996170
Treasury Note Treasury Note	U.S. TREASURY U.S. TREASURY	912828C65 9128282V1	1.625 1.375	1.3304 2.3636	03/20/17 02/28/18	03/31/19 09/15/20	5,000,000.00	5,014,583.91 9,761,369.05	4,980,850.00 9,752,300.00	0.996170 0.975230
Treasury Note Treasury Note Treasury Note	U.S. TREASURY U.S. TREASURY U.S. TREASURY	912828C65 9128282V1 9128284P2	1.625 1.375 2.625	1.3304 2.3636 2.6041	03/20/17 02/28/18 05/25/18	03/31/19 09/15/20 05/15/21	5,000,000.00 10,000,000.00 5,000,000.00	5,014,583.91 9,761,369.05 5,006,516.58	4,980,850.00 9,752,300.00 4,991,800.00	0.996170 0.975230 0.998360
Treasury Note Treasury Note Treasury Note Treasury Note	U.S. TREASURY U.S. TREASURY U.S. TREASURY U.S. TREASURY	912828C65 9128282V1 9128284P2 912828N48	1.625 1.375 2.625 1.750	1.3304 2.3636 2.6041 2.0091	03/20/17 02/28/18 05/25/18 12/26/17	03/31/19 09/15/20 05/15/21 12/31/20	5,000,000.00 10,000,000.00 5,000,000.00 5,000,000.00	5,014,583.91 9,761,369.05 5,006,516.58 4,968,570.33	4,980,850.00 9,752,300.00 4,991,800.00 4,897,850.00	0.996170 0.975230 0.998360 0.979570
Treasury Note Treasury Note Treasury Note Treasury Note Treasury Note Treasury Note	U.S. TREASURY U.S. TREASURY U.S. TREASURY U.S. TREASURY U.S. TREASURY	912828C65 9128282V1 9128284P2 912828N48 912828NT3	1.625 1.375 2.625 1.750 2.625	1.3304 2.3636 2.6041 2.0091 2.0650	03/20/17 02/28/18 05/25/18 12/26/17 01/17/18	03/31/19 09/15/20 05/15/21 12/31/20 08/15/20	5,000,000.00 10,000,000.00 5,000,000.00 5,000,000.00 5,000,000.00	5,014,583.91 9,761,369.05 5,006,516.58 4,968,570.33 5,054,583.93	4,980,850.00 9,752,300.00 4,991,800.00 4,897,850.00 4,999,400.00	0.996170 0.975230 0.998360 0.979570 0.999880
Treasury Note	U.S. TREASURY U.S. TREASURY U.S. TREASURY U.S. TREASURY U.S. TREASURY U.S. TREASURY	912828C65 9128282V1 9128284P2 912828N48 912828NT3 912828RC6	1.625 1.375 2.625 1.750 2.625 2.125	1.3304 2.3636 2.6041 2.0091 2.0650 2.4645	03/20/17 02/28/18 05/25/18 12/26/17 01/17/18 04/02/18	03/31/19 09/15/20 05/15/21 12/31/20 08/15/20 08/15/21	5,000,000.00 10,000,000.00 5,000,000.00 5,000,000.00 5,000,000.00	5,014,583.91 9,761,369.05 5,006,516.58 4,968,570.33 5,054,583.93 4,951,194.30	4,980,850.00 9,752,300.00 4,991,800.00 4,897,850.00 4,999,400.00 4,919,350.00	0.996170 0.975230 0.998360 0.979570 0.999880 0.983870
Treasury Note	U.S. TREASURY	912828C65 9128282V1 9128284P2 912828N48 912828NT3 912828RC6 912828VA5	1.625 1.375 2.625 1.750 2.625 2.125 1.125	1.3304 2.3636 2.6041 2.0091 2.0650 2.4645 2.2700	03/20/17 02/28/18 05/25/18 12/26/17 01/17/18 04/02/18 03/05/18	03/31/19 09/15/20 05/15/21 12/31/20 08/15/20 08/15/21 04/30/20	5,000,000.00 10,000,000.00 5,000,000.00 5,000,000.00 5,000,000.00 10,000,000.00	5,014,583.91 9,761,369.05 5,006,516.58 4,968,570.33 5,054,583.93 4,951,194.30 9,777,344.65	4,980,850.00 9,752,300.00 4,991,800.00 4,897,850.00 4,999,400.00 4,919,350.00 9,761,700.00	0.996170 0.975230 0.998360 0.979570 0.999880 0.983870 0.976170
Treasury Note	U.S. TREASURY	912828C65 9128282V1 9128284P2 912828N48 912828NT3 912828RC6 912828VA5 912828VU9	1.625 1.375 2.625 1.750 2.625 2.125 1.125	1.3304 2.3636 2.6041 2.0091 2.0650 2.4645 2.2700 2.2866	03/20/17 02/28/18 05/25/18 12/26/17 01/17/18 04/02/18 03/05/18 03/15/18	03/31/19 09/15/20 05/15/21 12/31/20 08/15/20 08/15/21 04/30/20 06/15/20	5,000,000.00 10,000,000.00 5,000,000.00 5,000,000.00 5,000,000.00 10,000,000.00	5,014,583.91 9,761,369.05 5,006,516.58 4,968,570.33 5,054,583.93 4,951,194.30 9,777,344.65 9,847,067.88	4,980,850.00 9,752,300.00 4,991,800.00 4,897,850.00 4,999,400.00 4,919,350.00 9,761,700.00 9,806,600.00	0.996170 0.975230 0.998360 0.979570 0.999880 0.983870 0.976170 0.980660
Treasury Note	U.S. TREASURY	912828C65 9128282V1 9128284P2 912828N48 912828NT3 912828RC6 912828VA5	1.625 1.375 2.625 1.750 2.625 2.125 1.125 1.500	1.3304 2.3636 2.6041 2.0091 2.0650 2.4645 2.2700 2.2866 2.2646	03/20/17 02/28/18 05/25/18 12/26/17 01/17/18 04/02/18 03/05/18	03/31/19 09/15/20 05/15/21 12/31/20 08/15/20 08/15/21 04/30/20	5,000,000.00 10,000,000.00 5,000,000.00 5,000,000.00 5,000,000.00 10,000,000.00 10,000,000.00	5,014,583.91 9,761,369.05 5,006,516.58 4,968,570.33 5,054,583.93 4,951,194.30 9,777,344.65 9,847,067.88 9,875,617.04	4,980,850.00 9,752,300.00 4,991,800.00 4,897,850.00 4,999,400.00 4,919,350.00 9,761,700.00 9,806,600.00 9,795,700.00	0.996170 0.975230 0.998360 0.979570 0.999880 0.983870 0.976170 0.980660 0.979570
Treasury Note	U.S. TREASURY	912828C65 9128282V1 9128284P2 912828N48 912828NT3 912828RC6 912828VA5 912828VU9	1.625 1.375 2.625 1.750 2.625 2.125 1.125 1.500 1.750	1.3304 2.3636 2.6041 2.0091 2.0650 2.4645 2.2700 2.2866	03/20/17 02/28/18 05/25/18 12/26/17 01/17/18 04/02/18 03/05/18 03/15/18 01/30/18	03/31/19 09/15/20 05/15/21 12/31/20 08/15/20 08/15/21 04/30/20 06/15/20	5,000,000.00 10,000,000.00 5,000,000.00 5,000,000.00 5,000,000.00 10,000,000.00	5,014,583.91 9,761,369.05 5,006,516.58 4,968,570.33 5,054,583.93 4,951,194.30 9,777,344.65 9,847,067.88	4,980,850.00 9,752,300.00 4,991,800.00 4,897,850.00 4,999,400.00 4,919,350.00 9,761,700.00 9,806,600.00	0.996170 0.975230 0.998360 0.979570 0.999880 0.983870 0.976170 0.980660